



Above: 4603.20 "Luberon" Fireclay Farmhouse Sink in White (20) and 5701.63 Wooden Stand. Shown with 4107.63.58 "De Dion" Wall Mounted Single Lever Mixer in Polished Copper & Brass (58). Below: 4614.20 "Art Nouveau" Fireclay Farmhouse Sink. Shown in White (20) with 4106.63.56 "Estelle" Wall Mounted Single Lever Mixer in Polished Nickel (56).



Above: 4609.20 and 4610.20 Fireclay Drop-In / Undermount Sinks. Shown in White (20) with 4110.63.59 "Flamande" Single Lever Mixer with Handspray in Weathered Copper and Brass (59). Below: 4613.20 "Luberon" Fireclay Double Farmhouse Sink. Shown in White (20) with 3027.20.48 "Royale" Two-Hole Kitchen Mixer with Handspray in Polished Chrome (48).



Fireclay Farmhouse Sink. Measures 30" x 19" x 10" D. Internal: 28" x 16 1/4" x 9" D. Available in six solid colors and twelve handpainted finishes. Shown in Red Boreal (25).



Fireclay Farmhouse Sink. Measures 30" x 19" x 10" D. Internal: 28" x 16 1/4" x 9" D. Available in six solid colors and twelve handpainted finishes. Shown in Sepia Brown (26).



4603.02.20 "Luberon" Fireclay Farmhouse Sink. Measures 30" x 19" x 10" D. Internal: 28" x 16 1/4" x 9" D. Available in six solid colors and twelve handpainted finishes. Shown in Moustier Bleu (02) and White (20).



Above: 2 x 4307.66 "Saone" Round Bowls in Hammered Satin Nickel (66). Shown with 4101.63.60 "De Dion" Single Lever Mixer in Satin Nickel (60). Below: 4302.65 "Moselle" Round Bowl. Shown in Hammered Polished Nickel (65) with 4203.20.56 "Namur" Mixer in Polished Nickel (56).



3023.70 "Royale" Wall Mounted Two-Hole Kitchen Mixer. Wall mounted faucets add instant character to a room. Not only is the Royale pleasing to the eye, it is a pleasure to use. Shown in Weathered Brass (70).



Two-Hole Mixer with Handspray. Combining the best of old and new, the Royale features a unique two-hole arched bridge connection. Adjustable 6"-8" spread. Shown in Satin Nickel (60).

3029.56 "Royale"




Potfiller Faucet. This handsome faucet blends functionality with authentic French styling, making le potfiller Royale the perfect kitchen accessory. The spout extends 21" from the wall and folds flat when not in use. Cold water only. Shown in Polished Nickel (56).

4102.63.59 "De Dion" Single Lever Mixer & Handspray. Designed by Jean Herbeau, the iconic gearshift handle and rustic design of the De Dion were inspired by memories of his grandfather's prized 1904 De Dion-Bouton automobile. Shown in Weathered Copper & Brass (59).

4104.63.56 "Estelle" Single Lever Mixer with Handspray.
Based on an original 19th Century design, the Estelle faucet combines 21st Century convenience with retro good looks. Shown in Polished Nickel (56).

4120.20.70 "Royale" Single Lever Mixer. Inspired by the fixtures used in French cafés and bistros, the Royale is traditional, yet informal. Shown in Weathered Brass (70).






4202.20.60 "Ostende" Single-Hole Mixer. The Ostende faucet captures the spirit of the sea with a jaunty seahorse motif and a nod to the charming Flemish port city of Ostende. Shown in Satin Nickel (60) with the 4623.20.1 "Petite Luberon" Fireclay Farmhouse in White (20). Perfect for a butler's pantry, wet bar or barista station, the Petite Luberon fireclay sink features a 3 1/2" rear deck that can accommodate up to three fixtures.

4203.20.59 "Namur" Single-Hole Mixer. A flowing design and curved 6" spout makes the Namur an inspired choice for a bar, prep area or bathroom. Shown in Weathered Copper and Brass (59) with 4301.59 "Seine" Oval Bowl in Weathered Copper (59).

"Flamande" Single Lever Mixer with Handspray in Weathered Copper & Brass (59). Handcrafted out of the highest quality materials, the Flamande is a stylish and practical choice for a farmhouse sink.

4205.63.56 "Valence" Single-Hole Mixer in Polished Nickel (56). The Valence faucet adds a touch of rustic authenticity to a period kitchen.

4207.63.59 "Valence" Single-Hole Mixer with Handspray. Add a touch of French Country charm to a kitchen or prep area with this appealing faucet. Shown in Weathered Copper and Brass (59).





Chrome (48). The art of an ideal-the Empire takes its design cues from 18th Century Neoclassical architecture. Shown with 3003.48 "Royale" Two-Hole Bridge Faucet with optional Pop-Up Waste (3080.48) in Polished Chrome (48).



"Charleston" Washbasin and Pedestal.

Below: 0340.56 & 0342.20 "Monarque"

Washbasin and Metal Washstand.

Above: 3402.70 "Royale" Exp. Therm. Shower Set in Weath. Brass (70). Below: 3701.56 "Monarque" Exp. Therm. Tub & Shower Set in Pol. Nickel (56).



Ceramic Legs & 3602.56 "Monarque" Widespread Lav. Set in Pol. Nickel (56). Below: 0705.02 Cast Iron "Josephine" Bathtub with 2236.52 "Pompadour" Deck Mounted Tub Filler and 2239.52 Free Standing Adduction Pipes.



& Shower Mixer in Pol. Nickel (56). Below: 2232.53 "Pompadour" Widespread Lavatory Set in Old Silver (53).

Above: 3030.48 "Royale" Exposed Tub & Shower Mixer in Pol. Chrome (48). Below: 2236.52 "Pompadour" Deck mounted Tub Filler in Old Gold (52).



3002.70 "Royale" Widespread Lavatory Set. Based on an original turn-of-the century design by Desire Herbeau, the award-winning Royale faucet is often imitated but never duplicated. Shown in Weathered Brass (70).



3003.60 "Royale" Two-Hole Basin Set. Authentic down to the signature red and blue taps, the Royale bridge faucet captures the *joie de vive* of the Belle Epoque era. Shown in Satin Nickel (60) with optional Pop-Up Waste (3080.60).




3601.57 "Monarque" Single-Hole Basin Mixer. The soft curves and hexagon detailing on this basin mixer brings haute style to the bath. Features a swiveling spout and white ceramic inserts. Shown in Brushed Nickel (57).

3602.57 "Monarque" Widespread Lavatory Set. Sleek but with a hint of softness, the hexagon-shaped cross handles and spout of the Monarque reflects the style of 1920's Paris. Shown in Brushed Nickel (57).

3603.70 "Monarque" Two-Hole Basin Set. This unique hexagon-shaped bridge faucet is the latest addition to the Monarque Bathroom Couture Collection. Shown in Weathered Brass (70) with optional Pop-Up Waste (3680.70).

3607.57 "Monarque" Wall Mounted Three-Hole Set. Art Deco style in a sophisticated wall mounted bath set. Featuring a 6 ¾" swiveling spout and 11 ¾" spread. Shown in Brushed Nickel (57).






5831.20 "Bonne Maman" Fireclay Countertop and 0409.20 Vitreous China Vessel Bowl in White (20) with 3008.49 "Royale" Wall Mounted Three-Hole Set in Solibrass (49) and 1420.20 "Bonne Maman" Pitcher in White (20).



Above: 0106.20 "Carline" Corner Sink with 2121.56 "Sphere" Cover and 3050.56 "Royale Verseuse" Single-Hole Mixer in Polished Nickel (56). Below: 0201.02 "Niche" Fountain, 1102.02 Soap Dish and 1112.02.53 Towel Ring in Moustier Bleu (02) with 2113.53 "Retro" Tap in Old Silver (53).



Handcrafted

At Herbeau, the human touch is present in every stage of the manufacturing process. Founded in 1857, Herbeau represents 157 years of expertise in the manufacture of fine kitchen and bath fixtures. The tradition of handcrafted artistry has been passed down from father to son for five generations. When appropriate, state-of-the-art technology is used to ensure each item retains its authentic period charm while complying with strict international plumbing standards. This level of Old World craftsmanship gives the products a resilient beauty no machine process can duplicate.

Where Tradition is an Art

Herbeau combines authentic historical design with the finest materials to produce kitchen and bath products worthy of being called Couture®. The word 'Couture' dates back to Louis XIV and is widely used to describe items that are luxurious, unique and custom made. Copper faucets are soldered by hand, then individually polished, plated and assembled. The intricate texture of the hand-hammered metal bowls is achieved through the use of a hammer and an anvil. Each handpainted sink or bowl is fired and signed by the artist. Meticulously handcrafted and sustainably designed, Herbeau Couture® is the ultimate expression of L'Art du Sanitaire.

Where to Purchase Herbeau

Herbeau Couture® can be purchased through authorized Herbeau Kitchen and Bath Showrooms. These showrooms are staffed by knowledgeable professionals trained in both the technical and design features of Herbeau products. We invite you to visit the nearest display showroom and personally experience Herbeau Couture®. To locate an authorized Herbeau showroom please visit www.Herbeau.com or call our Naples, Florida headquarters at 800-547-1608. We offer complete Customer Care and Technical Support services for assistance before, during and after the final purchase.





Patterns & Finishes





Herbeau Creations of America Toll Free: (800) 547 1608, Phone (239) 417 5368 Fax: (800) 547 0084 - www.Herbeau.com

HAMIERED BENSHED DIOKEL